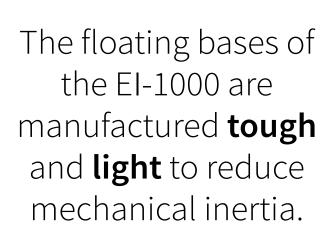
EISERIES

Balancing Machines

EI-1000 >

The ideal balancing machine for all types of rotating parts up to 1000kg including rollers, motor rotors, crankshafts, mills, and many others.



TECHNICAL SPECIFICATIONS

Dimensions:

2020 x 1382 x 1363 mm

Sequencial unbalance reduction:

95%

Weight:

445 kg (982 lb)

Max rotor diameter:

1650 mm (65 in)

Max weight per base:

500 kg (1100 in)

Power transmission:

Flat belt

Max journal diameter:

225 mm (8.8 in)

Max SBS displacement:

22 mm (0.9 in)

Lubrication:

Manual

Precision:

±0.01 mm/s

Accelerometer Sensitivity:

100 mV/g

Residual unbalance:

2 gr·mm/ 100kg rotor

Min/Max symmetric load:

3 kg (6.6 lb) 500 kg (2200 lb) Min/Max distance between supports:

250 mm (9.9 in) 1524 mm (60 in) Motor features:

3.73 kW (5 hp) 220 / 440 V, 3 phases, 4 poles

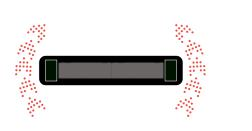
Speed driver (VFD):

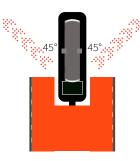
Included

For more information. Visit our You Tube page.

Every balancing machine in the EI Series has a Soft Bearing Suspension (SBS) built in.

The **SBS** technology guarantees the most reliable balancing with the easiest to use software.

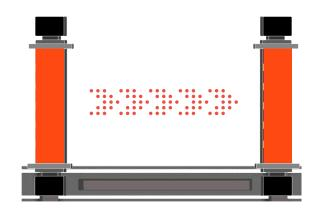




The **SBS** base has the capability to rotate itself within it's axis and has an **horizontal 45° tilt**. These features protect the poles and provide maximum **durability**.

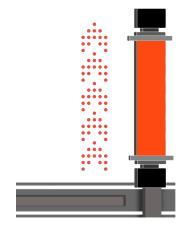


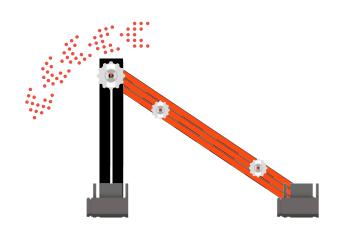
ADAPTABILITY LIKE NO OTHER



The El 1000 pedestals can be adjusted to adapt to a wide variety of shafts.

The **height** of the base **can** also **be changed** to fit rotors with different diameters.






And the **transmission adjuster** will help you
achive the perfect height
and tension between the
bench and your rotor.

INCLUDED DEVICES



DigivibeMX

Balancing software for 1 and 2 planes
Calculator with 12 functions
Balancing Wizard & in situ
Quality grade
Polar graphics with vibration phase





Accelerometers AC500 (2)

Sensitivity: 100mV/G

Frequency response: 0.32-10 Khz

Magnetic base included

Made of stainless steel

Standard 3 pin MIL connector



Laser optical sensor

Analogic output

Range 1-5,000 Hz

Operation distance: 20 cm to 15 cm

Nylamid body

Magnetic base and cables included

GX400

Up to 4 monoaxial accelerometers or 1 triaxial and 1 monoaxial accelerometers

Cables included

Compatible with 5V

sensors

Sample rate: 48,000 Hz

Frecuency range: 0.5 - 20,000 Hz

Use it for dynamic balancing and vibration analysis

The **EI-1000** also includes one of the most powerful **motors** in the market and a high quality **speed driver**.

ADDITIONAL ACCESORIES

Negative load support



Accesory required to secure rotors with high vibration levels like crankshafts. Ensures your balancing is more secure and precise.

Tablet Windows Surface

One of the most powerful Windows tablets. The perfect device for dynamic balancing using DigivibeMX.



ERBESSD INSTRUMENTS®

WORLDWIDE toll-free:

+1-877-223-4606

ENGLISH:

Sales, Service & Support Engineer

+1-518-874-2700

info@erbessdreliability.com

SPANISH & FRENCH:

Sales, Service & Support Engineer

+52 (55) 6280-7654

info@erbessd-instruments.com

BUY ONLINE

www.erbessd-instruments.com

ALL THE IMAGES ARE FOR ILLUSTRATIVE PURPOSES ONLY. THE FINAL PRODUCT MAY VARY DEPENDING ON THE VERSION AND/OR THE CHANGES OR UPGRADES MADE TO THE PARTS AND COMPONENTS OF THE DEVICES

© 2018 ERBESSD INSTRUMENTS